JUNIOR DC

1 AND 4 STATION OUTDOOR/INDOOR



hen AC power is a problem, the JUNIOR DC battery-operated controllers are the solution! Whether for temporary operations like irrigation system wire repairs or permanent applications where AC power to the valves is expensive or impractical, the JUNIOR DC controllers can handle the job. And because valve boxes occasionally flood, these valve-mounted controllers are waterproof! For water savings, JUNIOR DC controllers are now compatible with wired rain sensors.

KEY FEATURES & BENEFITS

BATTERY-OPERATED

Provides automatic irrigation in areas withour A.C. power

WATERPROOF (IP68)

To survive the occasional flooded valve box

VALVE MOUNT OR WALL MOUNT OPTION

Mount right on the D.C. solenoid or wall mount up to 900' away

1- AND 4-STATION MODELS

For temporary power to one valve or permanent power to a system without A.C.

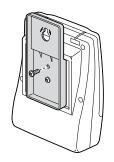
COMPATIBLE WITH WIRED RAIN SENSOR

Saves water by preventing irrigation during a downpour

USE IRRITROL DCL, DC LATCHING SOLENOID

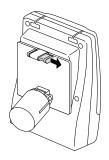


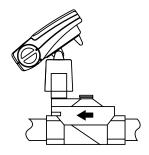
JUNIOR DC WALL INSTALLATION



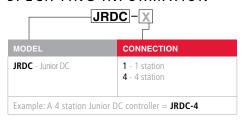


JUNIOR DC VALVE MOUNTED





SPECIFYING INFORMATION



ADDED FEATURES

- Battery operated
- Waterproof tested (IP68)
- Compatible with wired rain sensors
- 1-station and 4-station models
- Valve-mounted on the solenoid or wall-mounted
- Two independent programs
- Program Stacking (prevents overlapping operations)
- Program erase and Total Erase functions
- "Off" setting for rainy weather
- Low Battery indicator
- 2-year waranty

OPERATING SPECIFICATIONS

- 3 Start Times per program
- Watering Time: 1-155 minutes (in 1-minute increments)
- Water Budgeting (10% to 200%)
- 7-day "select day" watering schedule or day intervals from

ELECTRICAL SPECIFICATIONS

- Uses one, 9-volt, Alkaline battery
- Output to solenoid is a DC pulse
- Use with Irritrol "DCL", DC, latching solenoids and Irritrol valves
- cULus listed
- Maximum wire length to DCL: 660' to 960' depending on wire gauge (see below)

Wire Size Maximum Wire Lenght	
#18 660 feet #16 800 feet #14 960 feet	

MODELS

Model	Description
JRDC-1	1-station
IRDC-4	4-station

DIMENSIONS

• 1 station: H: 1 ¹/₂", W: 1 ³/₄", D: 3 ³/₄" • **4 stations:** H: 1 ¹/₂", W: 1", D: 3"

OPTIONAL ACCESSORIES

RS500 wired rain sensor